



600 Series

TELESCOPIC **BOOM LIFTS**

Features

Platform: 36 x 96 in. (0.91 x 2.44 m) SkyPower® Package **Oscillating Axle Inward Swinging Gate Hvdraulic Platform Rotator** 110V AC Receptacle in the Platform 5 Degree Tilt Alarm/Indicator Light **Swing-Out Engine Tray** 12V DC Auxiliary Power Hourmeter Control ADE® System **All Motion Alarm Proportional Controls Gull-Wing Hoods Operators Tool Tray Platform Console Machine Status** Light Panel* Lifting/Tie Down Lugs Engine Distress Warning/Shutdown— Selectable via JLG Analyzer

* Provides indicator lights at platform control console for system distress, fuel level, low fuel, 5 degree tilt light and foot switch status

Accessories & Options

36 x 72 in. (0.91 x 1.83 m) Platform **Fall Arrest Platform** Mesh to Top Rail Bolt-on Aluminum 6 ft Mesh to Top Rail Bolt-on Aluminum 8 ft Soft Touch System Foam-Filled Tires 2500W Generator **Tow Package Exhaust Purifier Muffler** 43.5 lb (19.7 kg) Propane Tank Cold Weather Start Kit (GM) Cold Weather Start Kit (Deutz & CAT) **Hostile Environment Kit Light Package Platform Worklights** Flashing Amber Beacon Semi-Track **Arctic Package**

Accessory Packages:

SkyWelder®

SkyGlazier®

Nite Bright®

SkyCutter®

Pipe Rack

SkyAir®



Largest Working Range in its Class

- 56 ft 9 in. (17.3 m) of horizontal outreach for improved access
- Versatile articulating jib provides a wider range of motion

Easier Maintenance, Reduced Costs

- Swing-out engine tray allows for faster and easier access for routine maintenance
- Exclusive Advanced Design Electronics (Control ADE®) System provides smoother machine functions, increased fuel efficiency and reduced emissions

Higher Capacity and Improved Performance

- Industry's highest platform capacity of 1,000 lb (454 kg)
- 45% gradeability and oscillating axle for improved traction

Courtesy of 🕊



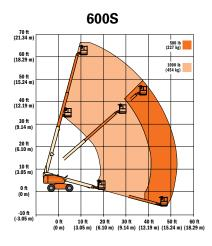


Model

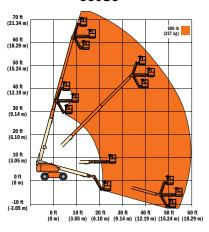
600 Series

TELESCOPIC **BOOM LIFTS**

Specifications



660SJ



Reach

Platform Height	
600S	60 ft 3 in. (18.36 m)
660SJ	66 ft 8 in. (20.32 m)
Horizontal Outreach	
600S	49 ft 6 in. (15.09 m)
660SJ	56 ft 9 in. (17.3 m)
Swing	360° Continuous
Platform Capacity—	
Restricted (600S Only)	1,000 lb (454 kg)
Platform Capacity—	
Unrestricted	500 lb (227 kg)
Platform Rotator	. 0.
600S	160° Hydraulic
660SJ	180° Hydraulic
	,

66USJ	180° Hydraulid
Dimensions A. Platform Size B. Overall Width C. Tailswing	36 x 96 in. (0.91 x 2.44 m 7 ft 11 in. (2.41 m
(working condition) D. Stowed Height E. Stowed Length	3 ft 9 in. (1.14 m 8 ft 5 in. (2.57 m
600S 660SJ F. Wheelbase G. Ground Clearance	27 ft 11 in. (8.51 33 ft 6 in. (10.21 m 8 ft 1 in. (2.46 m 12 in. (30 cm
Weight ¹ 600S 660SJ	22,750 lb (10,319 kg 27,600 lb (12,519 kg
Max. Ground Bearing F 600S 660SJ	Pressure 67 psi (4.7 kg/cm² 75 psi (5.27 kg/cm²)

1. Certain options or country standards increase weight

Chassis

Drive Speed 2WD

Drive Speed 4WD

Gradeability 2WD Gradeability 4WD

Tires			
600S & 660SJ	39 x 15-225 Lug Tread		
Axle Oscillation	8 in. (20 cm)		
Turning Radius, (Inside/Outside)			
2WS	7 ft 7.5 in./17 ft 6 in.		
	(3.45 m/5.41 m)		
4WS	4 ft 4.5 in./11 ft 6.5 in.		

4.25 mph (6.8 kmph)

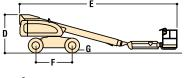
4.25 mph (6.8 kmph)

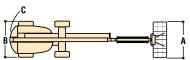
(1.65 m/3.45 m)

30%

Power Source

Dual Fuel Engine,	
GM Vortec 3000 MPFI	82 hp (61 kW)
Diesel Engine,	
Deutz D2011L04	49 hp (36.4 kW)
Diesel Engine,	
Caterpillar 3044C	63 hp (47 kW)
Fuel Tank Capacity	40 gal (151 L)
Hydraulic Reservoir	32 gal (121 L
Auxiliary Power	12V DC





The JLG "1 & 5" Warranty
JLG Industries, Inc. backs our products with our exclusive "1 & 5" Warranty. We provide coverage for one (1) full year, and cover all specified major structural components for five (5) years. These machines meet or exceed applicable OSHA Regulations in 29 CFR 1910.67, 29 CFR 1926.453, ANSI A92.5-2006 and CSA standard B354.4-02 as originally manufactured for intended applications. We reserve the right to make price, specification, and/or equipment changes without prior notification.



JLG Industries, Inc.

1 JLG Drive McConnellsburg, PA 17233-9533 Telephone 717-485-5161 Toll-free in US 877-JLG-LIFT Fax 717-485-6417

www.jlg.com

An Oshkosh Corporation Company

Form No.: SS-600S-0204-15M Part No.: 3131028 R051008 Printed in USA